
# Digital Wedding Photography: Capturing Beautiful Memories

Your wedding day is one of the most important days of your life. It's a day filled with love, laughter, and memories that you'll cherish forever. And what better way to capture those memories than with beautiful digital wedding photography?



#### Digital Wedding Photography: Capturing Beautiful Memories

★★★★ 4.3 out of 5

Language : English

File size : 25604 KB

Text-to-Speech : Enabled

Enhanced typesetting : Enabled

Print length : 400 pages

Lending : Enabled

Screen Reader : Supported



Digital wedding photography has become increasingly popular in recent years, and for good reason. Digital cameras offer a number of advantages over traditional film cameras, including:

- Higher image quality: Digital cameras produce images with higher resolution and clarity than film cameras. This means that your wedding photos will be sharper and more detailed.
- Greater flexibility: Digital cameras allow you to adjust the exposure,
   white balance, and other settings to get the perfect shot. You can also

preview your photos on the camera's LCD screen before you take them, so you can make sure that you're happy with the results.

 Faster turnaround time: Digital photos can be processed and edited much more quickly than film photos. This means that you can get your wedding photos back sooner and start enjoying them.

If you're planning a wedding, be sure to consider hiring a digital wedding photographer. A professional photographer will be able to capture all of the special moments of your day, from the getting ready process to the first dance. And with digital photography, you'll be able to enjoy your beautiful wedding photos for years to come.


#### **Tips for Choosing a Digital Wedding Photographer**

When choosing a digital wedding photographer, there are a few things you should keep in mind:

- Experience: Make sure that the photographer you choose has experience shooting weddings. This is a complex and demanding event, so you want to be sure that the photographer you hire is up to the task.
- Portfolio: Take a look at the photographer's portfolio to get an idea of their style and quality of work. Make sure that you like the photographer's aesthetic and that their work is consistent.
- Personality: You'll be spending a lot of time with your wedding photographer on your big day, so it's important that you choose someone who you like and feel comfortable with. Make sure that the photographer is easy to talk to and that they're willing to listen to your ideas.

Once you've chosen a digital wedding photographer, be sure to communicate your expectations clearly. Discuss your budget, your desired style of photography, and any special requests that you have. The more information you can provide the photographer, the better they'll be able to meet your needs.

Digital wedding photography is a great way to capture the beautiful memories of your wedding day. By following these tips, you can choose a photographer who will help you create a timeless album of cherished photos.




### Digital Wedding Photography: Capturing Beautiful Memories

★★★★★ 4.3 out of 5
Language : English
File size : 25604 KB
Text-to-Speech : Enabled
Enhanced typesetting: Enabled
Print length : 400 pages
Lending : Enabled

Screen Reader




: Supported



## **Exploring Culture: Exercises, Stories, and Synthetic Cultures**

Culture is a complex and multifaceted concept that shapes our lives in countless ways. It influences our beliefs, values, behaviors, and even our physical appearance. In...



# Principles of ICD-10 Coding Workbook: Your Comprehensive Guide to Accurate and Efficient Medical Documentation

Empower Yourself with the Knowledge and Skills for Expert ICD-10 Coding In today's healthcare landscape, accurate and efficient medical coding is...